



Nov. 15th 2023

TWSE 4746

2023/11/17

Hope, Passion, Innovation, Sustainability



Disclaimer

This material has been prepared by Formosa Laboratories Inc. ("Formosalab").

Any opinions expressed in this material are subject to change without notice as a result of using different assumptions. Formosalab is under no obligation to update or keep current the information contained herein. The information contained in this presentation is Formosalab' s confidential information.

Any disclosure, copying, distribution or any action taken or omitted to be taken in reliance on it is prohibited and may be unlawful.

No representation or warranty, express or implied, is or will be made in or in relation to, and no responsibility or liability is or will be accepted by the Company as to, the accuracy or completeness of this material and any liability therefore is hereby expressly disclaimed.

Statements made in this material include forward-looking statements, which include, without limitation, statements about the issues, plans and expectations of Formosalab. Without limiting the foregoing, statements including the words "believes", "anticipates", "plans", "expects" and similar expressions are also forward-looking statements. Forward-looking statements reflect, among other

things, management's plans and objectives for future operations, current views with respect to future events and future economic performances and projections of various financial items.

These forwardlooking statements involve known and unknown risks, uncertainties and other factors which may cause actual results to differ materially from those implied by such forward-looking statements.



2023 up-to-Oct Operation Results

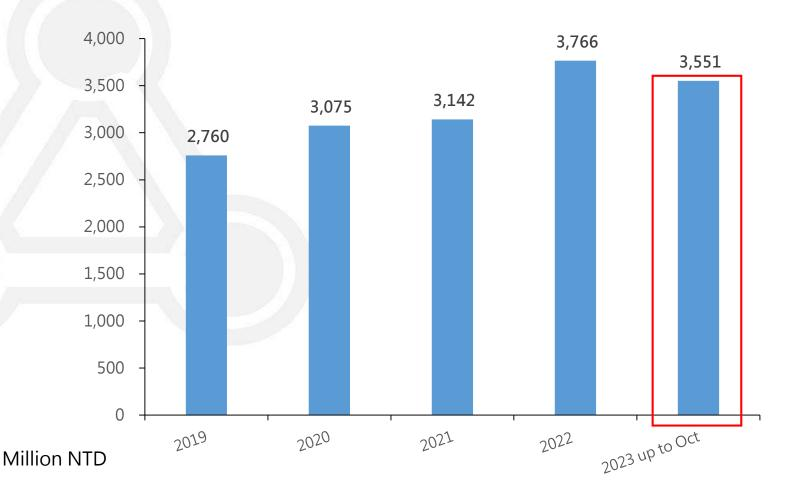
- Business Strategy
- Business Update



Operation Results



2023 Up-to-Oct Topline Results



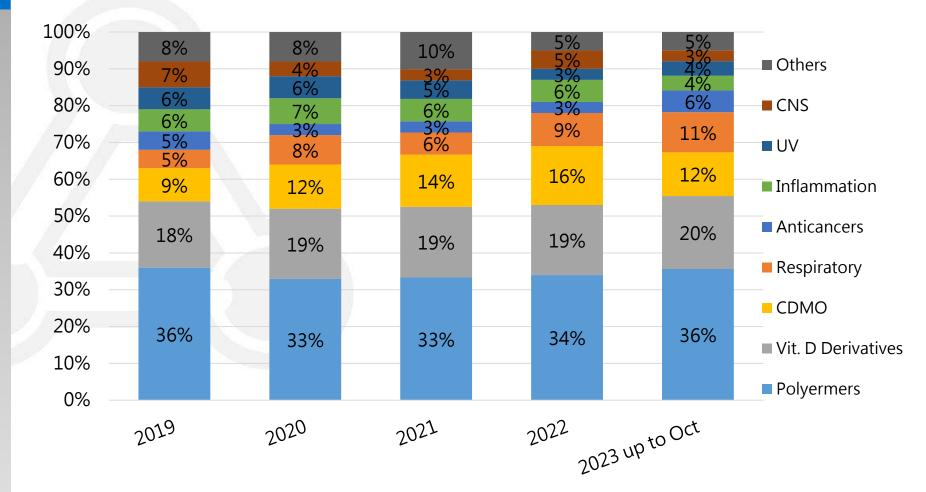


Revenues-2023 Up to Oct YoY 16%

	Million NTD	ΥοΥ
Polymers	1,268	18%
Vit. D Derivatives	704	27%
CDMO	442	-5%
Respiratory Agents	394	36%
Anticancer	201	104%
Others	542	-4%
Total	3,551	16%



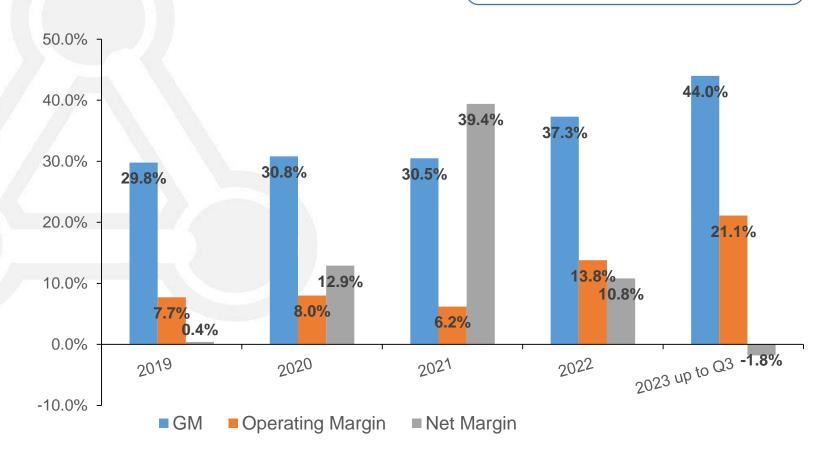
Product Category





Profitability

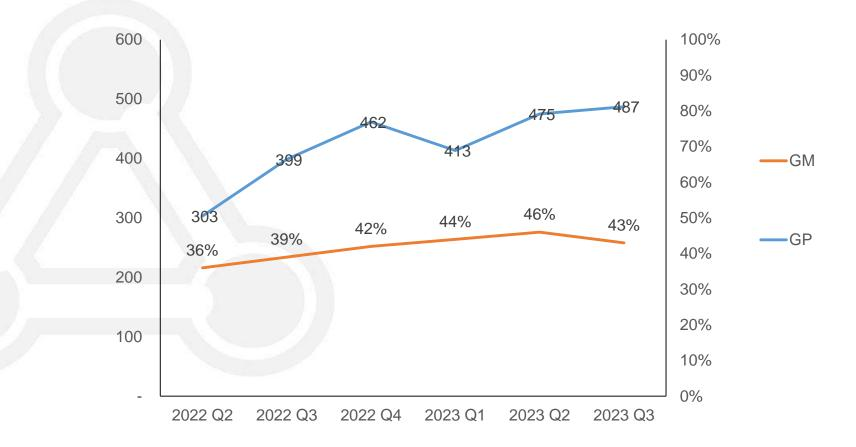
Cash dividendNT\$-0.47BP per shareNT\$61.34



2023/11/17



2022-2023Q3 Gross Profit & Margin



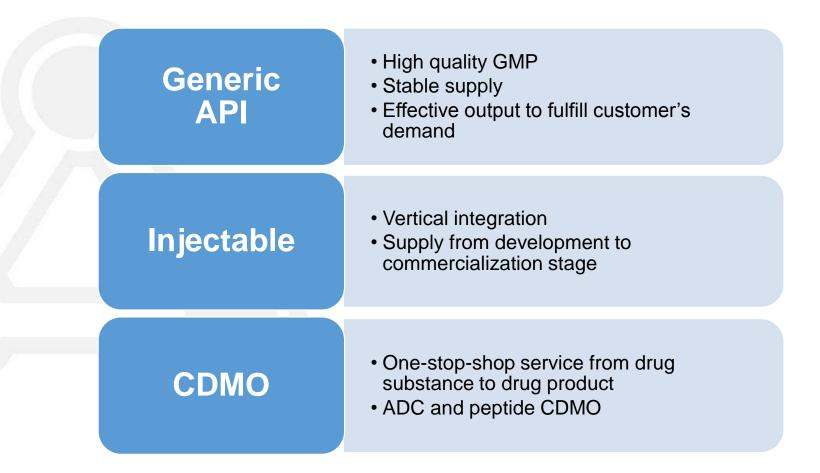
Million NTD



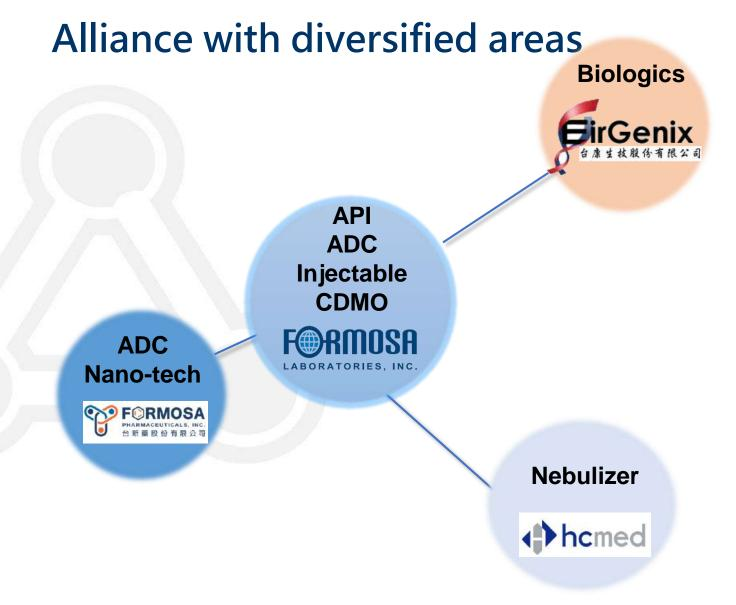
Business Strategy



Integrated RD and Manufacturing





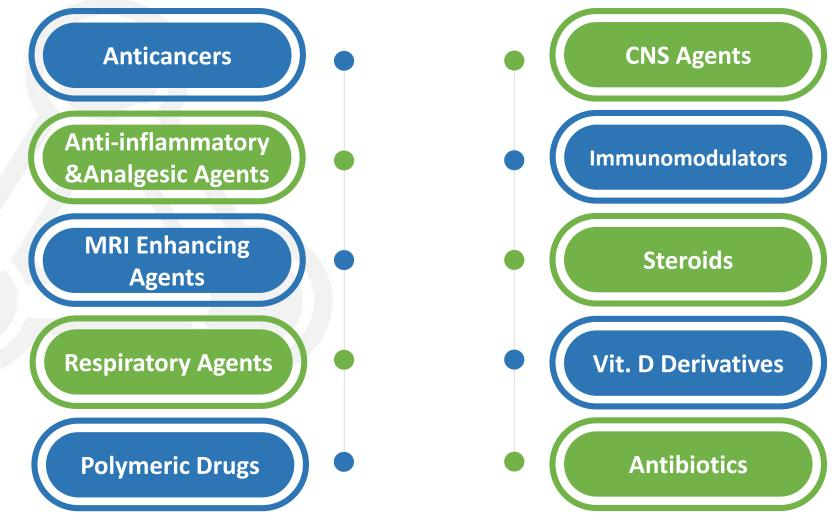


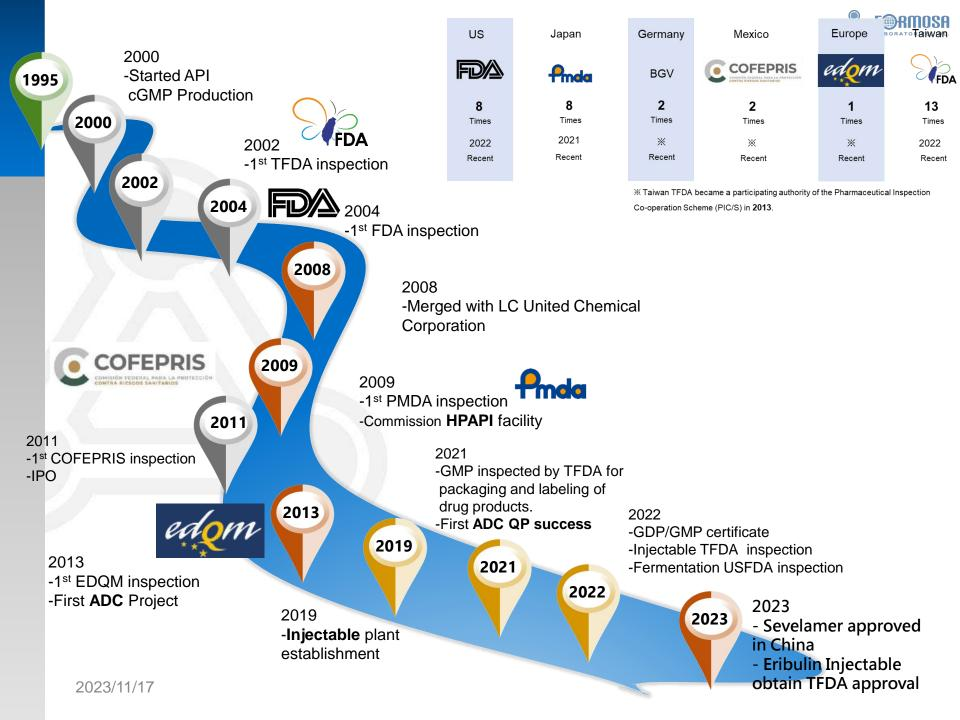


Key Business



API Products







Key API Products

- Improve throughput
- Expand manufacture capacity
- Stable supply chain





Highlight

- Polymer products stay strong market share. The new-built manufacturing line is expected to contribute to revenue 2023Q4.
- Sevelamer API approved in China and start deliver to client(s).
- Respiratory API sales keeps growing on revenue. 2024H2 will double the manufacturing capacity.
- Steroid 2023 up-to- Oct YoY 39%, enter originator' s supply
- Vitamine D products keeps growing, 2023 Up-to-Oct YoY 27%
- Anti-Cancer products keeps contributing revenue from new market and new clients.

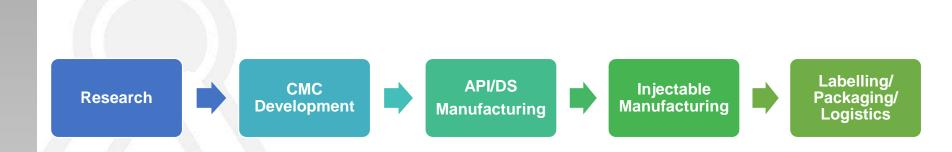


Comprehensive CDMO Service-One Stop Shop





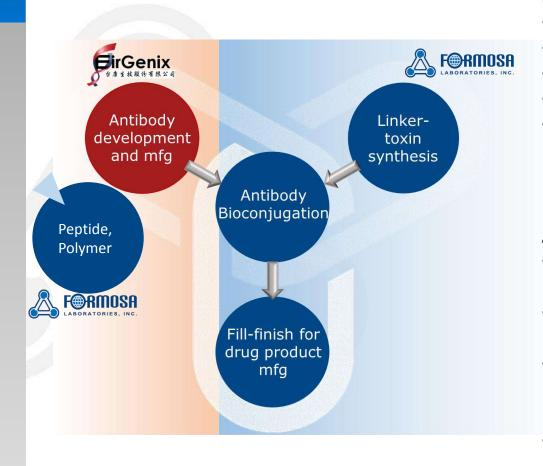
Comprehensive CDMO Service-One Stop Shop



- Build up alliance to expand US market. A few projects are ongoing
- Stable CMO supply to originator in Japan, Europe, and US
- Multiple projects enters validation and/or commercial manufacturing



Once stop ADC services



Service scope

- Process development
- ADC screening platform
- Scale-up
- Comprehensive analytic services
- Formulation development and manufacturing services

ADC CDMO highlight

- Clients in US, China, Europe, and Taiwan
- Support clients from RD to clinical trial material for Phase I trial.
- New ADC clients DS and DP has completed and delivered to client 2023Q3 for global clinical trial.
- Supply US DMF Eribulin as toxin in the ADC screening platform.



Advanced Technology

- Build up Peptide Synthesis Laboratory with automatic solidphase microwave synthesis
- Set up microfluidic reactor scale-up planned in 2023Q4









Injectable Plant Status

- Authority inspection is ongoing
 - Cytotoxic line
 - TFDA: 2022Q2 completed
 - FDA: 2024
 - General line
 - TFDA: 2024
 - FDA: 2025
 - Feasible for biologic and chemical drug
 - Liquid and Lyophilization product
 - Clinical trial and commercial scale







Self-development Injectable Products

Eribulin Injectable (Global market size USD 370 m)

(Global market size USD 370 million, US Market USD 130 million , TW market NTD 450 million)

- Turkey Licensing-out agreement signed
- License-out in other territories is expected to be signed in 2023
- Licensing-out for other self-development injectable products is ongoing with global pharma





Q & A